

# CAMPUS CONVERSATION

Academic Transformation An Overview January 27, 2022

# WHAT WE WILL COVER TODAY

/ Reasons behind WVU's academic transformation efforts
/ Year 1 priorities and progress to date
/ Year 2 priorities and next steps
/ Discussion: Q&A session
/ Future opportunities

# WVU ACADEMIC TRANSFORMATION Why and Why Now

# WHAT WE ARE TRYING TO PRESERVE

#### **Institutional Goals**

/ Provide a rigorous and relevant education/ Produce high-quality and impactful research/ Engage in meaningful outreach

# WVU ACADEMIC TRANSFORMATION The Financial Imperative

#### The Downward Cycle of State Funding

Four Straight Years of State Funding Cuts Before Hitting Bottom

-1991 - 2001 - 2009100% 95% 90% 85% 80% 75% 70% Year 0 Year 1 Year 2 Year 3 Year 4 Year 5 Year 6 Year 7

**Changes in State Funding Per FTE After Past Recessions** (constant dollars)

> Source: SHEEO "State Higher Education Finance: FY 2015"; EAB interviews and analysis

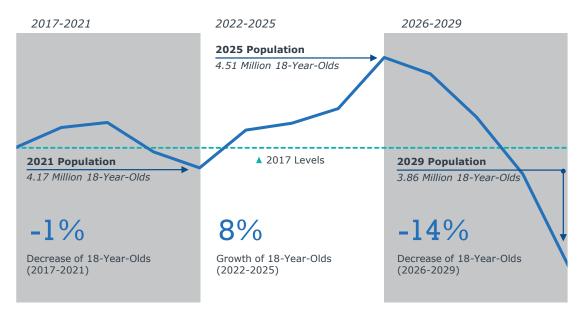
#### The Coming Demographic Cliff

Population of 18-Year-Olds to Contract Sharply After 2025

Modest Decrease...

...Followed by Growth Spike...

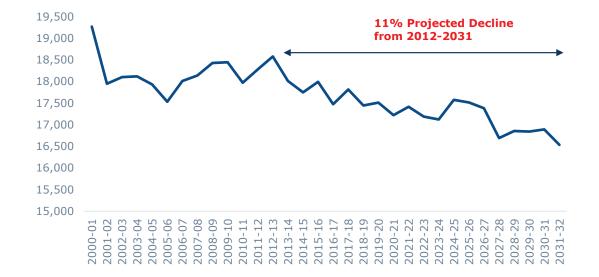
... Met with A Sharp Decline



Sources: Grawe, Nathan D., Demographics and the Demand for Higher Education, 2017; EAB analysis.

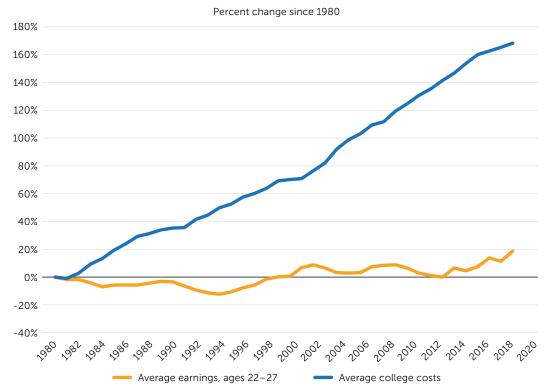
#### Expected Declines in High School Graduates

Projected High School Graduates in West Virginia



Source: Western Interstate Commission for Higher Education, Knocking at the College Door: Projections of High School Graduates, 2016, www.wiche.edu/knocking.

©2021 by EAB. All Rights Reserved. eab.com



Since 1980, the costs of college have skyrocketed, while the earnings of young adults have increased much more slowly.

Source: Georgetown University Center on Education and the Workforce analysis of data from the US Census Bureau and Bureau of Labor Statistics, Current Population Survey (CPS), March Supplement, 1980–2019, and National Center for Education Statistics, *Digest of Education Statistics*, Table 330.10, 2019.

Note: The college costs used in this analysis include average undergraduate tuition and fees, room, and board at all institutions in constant 2018–19 dollars for academic years 1979–80 through 2018–19. Average earnings are inflation-adjusted to constant 2019 dollars.



#### ACADEMIC TRANSFORMATION CHARGE FROM PRESIDENT GEE

"Post-pandemic, our University must come out stronger and smarter than we were when we were heading into the pandemic. The reality is we need to improve quality while we decrease costs. We need to differentiate ourselves in the marketplace and make WVU a destination institution."

– President E. Gordon Gee, December 18, 2020

### **Action Steps**

/ Identify, prioritize and invest in areas of growth and opportunity/ Identify and implement efficiencies

#### **Year 1 Priorities**

/ Program portfolio review
/ Identified 35 programs of concern
/ Identified 30 programs of opportunity
/ Academic restructuring
/ Instructional efficiencies

#### **Year 2 Priorities**

Student success
Graduate education
Online programs review
Intercollegiate academic hub
Faculty rewards and recognition
Budget model

#### **Campus Engagement**

Academic Transformation Advisory Council
Committees and work groups
Faculty Senate leadership
Academic leaders
WVU Research Office
Board of Governors

#### **Communications**

/ WVU Academic Transformation website provost.wvu.edu/academic-transformation

/ Provost's bi-monthly emails

/ Submit questions to academictransformation@mail.wvu.edu

/ Campus Conversations

Thursday, February 24, 2022, 11 a.m. – Noon
 Thursday, March 10, 2022, 11 a.m. – Noon
 Thursday, April 14, 2022, 11 a.m. – Noon
 Thursday, May 12, 2022, 11 a.m. – Noon

**QUESTIONS?** 

### **CONTACT US**

 / Email us at academictransformation@mail.wvu.edu
 / An archived version of this Campus Conversation will be available at provost.wvu.edu/academic-transformation/campus-conversations and bureaucracybusters.wvu.edu/campus-conversations